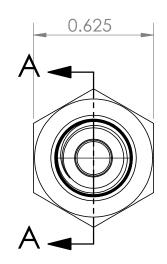
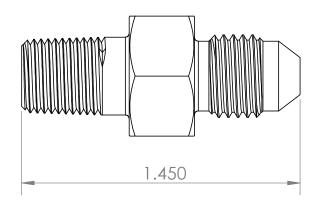
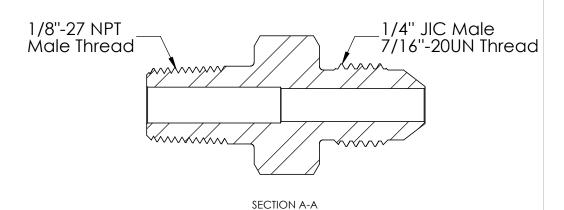


5







		UNLESS OTHERWISE SPECIFIED:	VISE SPECIFIED:		DATE	ULTRA PRESSURE COMPONENTS			
] 		ALL DIMENSIONS ARE IN INCHES TOLERANCES AS FOLLOWS: 1 PLACE DECIMAL (.0): ±.020 2 PLACE DECIMAL (.00): ±.010 3 PLACE DECIMAL (.000): ±.005 ANGLES: ±2° SURFACE FINISH: 63RMS BREAK ALL EDGES: .010015 FILLETS & ROUINDS: R.015 - 0.30 THREADS UNIFIED CLASS 2A - 2B CHAMFER THREADS 45° TO ROOT 30° CHAMFER IS OPTIONAL FOR MALE THREADS ONLY	DRAWN	ВМ	1/27/2023	HOUSTON, TX			
	PROPRIETARY AND CONFIDENTIAL THE INFORMATION CONTAINED IN THIS DRAWING IS THE SOLE PROPERTY OF ULTRA PRESSURE COMPONENTS. ANY REPRODUCTION IN PART OR AS A WHOLE WITHOUT THE WRITTEN PERMISSION OF ULTRA PRESSURE COMPONENTS IS PROHIBITED.		CHECKED	KH	1/26/2023	TITLE:			
			DATE STARTED IN PRODUCTION:		1/8" NPT MALE X 1/4" JIC MALE MAWP 15,000 PSI				
			1/26/2023						
			The state of the s			10000101			
						SIZE DWG	G. NO.	NO. 5404-2N4J REV	
			ultra	Press		A	5404-2N4J		
				Wec	an handle Pressure	SCALE: 2:1	WEIGHT: 0.06	SHEE	T 1 OF 1

3 2