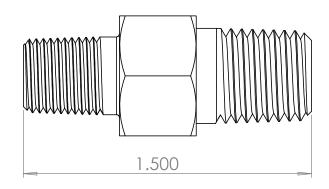
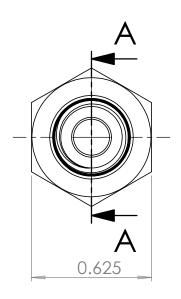
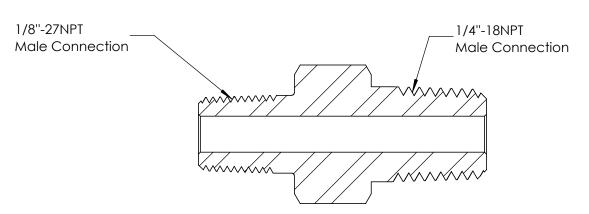


5







## SECTION A-A

REVISION 1	REVISION NOTES AND DATES	UNLESS OTHERWISE SPECIFIED: ALL DIMENSIONS ARE IN INCHES TOLERANCES AS FOLLOWS: 1 PLACE DECIMAL (.0): ±.030 2 PLACE DECIMAL (.00): ±.020 3 PLACE DECIMAL (.000): ±.010 ANGLES: ±2° SURFACE FINISH: 63RMS	DRAWN	NAME	DATE 05/23/2022	ULTRA PRESSURE COMPONENTS HOUSTON, TX			ITS
			CHECKED	KH	05/23/2022	·			
			DATE STARTED IN PRODUCTION:		1/8" NPT Male x 1/4" NPT Male 15,000 psi				
			05/23/2022						
PROPRIETARY AND CONFIDENTIAL		BREAK ALL EDGES: .010015 FILLETS & ROUINDS: R.015 - 0.30	C July			10,000 (23)			
THE INFORMATION CONTAINED IN THIS DRAWING IS THE SOLE PROPERTY OF ULTRA PRESSURE COMPONENTS. ANY REPRODUCTION IN PART OR AS A WHOLE WITHOUT THE WRITTEN PERMISSION OF ULTRA PRESSURE COMPONENTS IS PROHIBITED.		THREADS UNIFIED CLASS 2A - 2B CHAMFER THREADS 45° TO ROOT 30° CHAMFER IS OPTIONAL FOR MALE THREADS ONLY				SIZE DWG. NO.			REV
			ultra	<b>, Less</b>	OM P	Α	5404-2N4N		Y
		. S	We can ha		an handle Pressure	SCALE: 2:1	WEIGHT: 0.07	SHEET 1	OF 1

4 3