

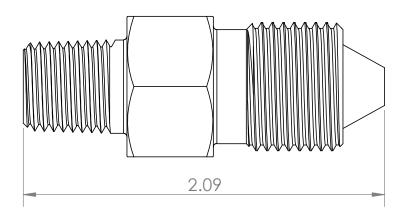
PROPRIETARY AND CONFIDENTIAL
THE INFORMATION CONTAINED IN THIS

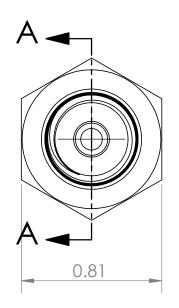
DRAWING IS THE SOLE PROPERTY OF ULTRA PRESSURE COMPONENTS. ANY

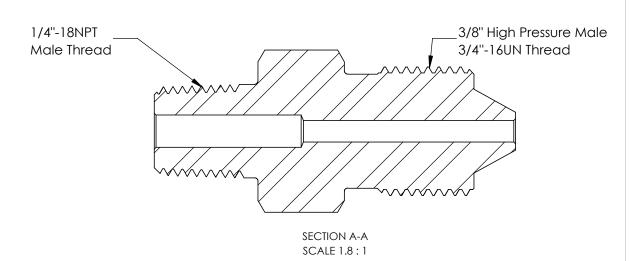
PROHIBITED.

REPRODUCTION IN PART OR AS A WHOLE WITHOUT THE WRITTEN PERMISSION OF ULTRA PRESSURE COMPONENTS IS

5







REVISION NOTES AND DATES	ALL DIMENSIONS ARE IN INCHES TOLERANCES AS FOLLOWS:	
	1 PLACE DECIMAL (.0): ±.030 2 PLACE DECIMAL (.00): ±.020 3 PLACE DECIMAL (.000): ±.010 ANGLES: ±2°	
	SURFACE FINISH: 63RMS BREAK ALL EDGES: .010015 FILLETS & ROUINDS: R.015 - 0.30	
	THREADS UNIFIED CLASS 2A - 2B CHAMFER THREADS 45° TO ROOT 30° CHAMFER IS OPTIONAL FOR MALE THREADS ONLY	

	UNLESS OTHERWISE SPECIFIED:		NAME	DATE	
	ALL DIMENSIONS ARE IN INCHES TOLERANCES AS FOLLOWS:	DRAWN	ВМ	11/7/2022	
1 PLACE DECIMAL (.0): ±.030 2 PLACE DECIMAL (.00): ±.020 3 PLACE DECIMAL (.000): ±.010 ANGLES: ±2°	CHECKED	KH	11/14/2022	T	
	DATE STARTED IN PRODUCTION:				
	11/14/2022				
	SURFACE FINISH: 63RMS BREAK ALL EDGES: .010015	Junter			



ULTRA PRESSURE COMPONENTS HOUSTON, TX

TITLE:

1/4" NPT MALE X 3/8" HP MALE 15,000 MAWP

A

SIZE DWG. NO.

REV

5404-4N6H

SCALE: 1.8:1 WEIGHT: 0.19 SHEET 1 OF 1

4 3