

PROPRIETARY AND CONFIDENTIAL

THE INFORMATION CONTAINED IN THIS

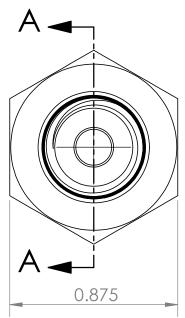
REPRODUCTION IN PART OR AS A WHOLE WITHOUT THE WRITTEN PERMISSION OF

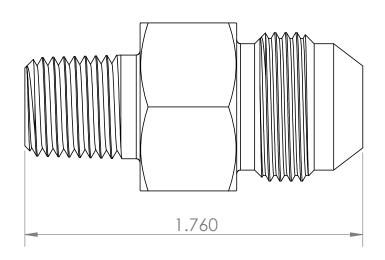
5

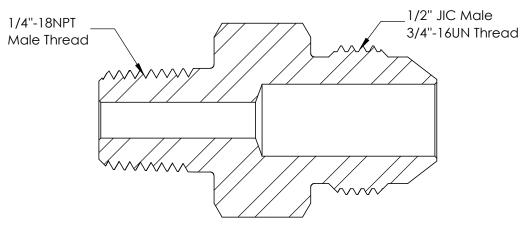
DRAWING IS THE SOLE PROPERTY OF ULTRA PRESSURE COMPONENTS. ANY

ULTRA PRESSURE COMPONENTS IS

PROHIBITED.







SECTION A-A SCALE 2:1

REVISION NOTES AND DATES	TOLERANCES AS FOLLOWS:
	1 PLACE DECIMAL (.0): ±.020 2 PLACE DECIMAL (.00): ±.010 3 PLACE DECIMAL (.000): ±.005 ANGLES: ±2°
	SURFACE FINISH: 63RMS BREAK ALL EDGES: .010015 FILLETS & ROUINDS: R.015 - 0.30
	THREADS UNIFIED CLASS 2A - 2B CHAMFER THREADS 45° TO ROOT 30° CHAMFER IS OPTIONAL

		NAME	DATE	
	DRAWN	ВМ	1/27/2023	
	CHECKED	KH	1/27/2023	
	DATE STARTED IN PRODUCTION:			
		3		



ULTRA PRESSURE COMPONENTS HOUSTON, TX

TITLE:

1/4" NPT MALE X 1/2" JIC MALE MAWP 15,000 PSI

SCALE: 1:1

SIZE DWG. NO.

REV

5404-4N8J

WEIGHT: 0.16 SHEET 1 OF 1

UNLESS OTHERWISE SPECIFIED: ALL DIMENSIONS ARE IN INCHES

TOLERANCES AS FOLLOWS:

FOR MALE THREADS ONLY