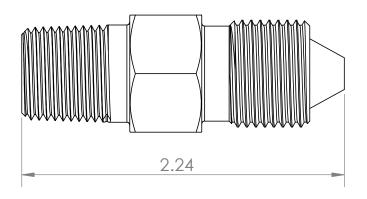
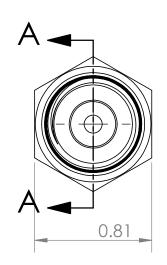
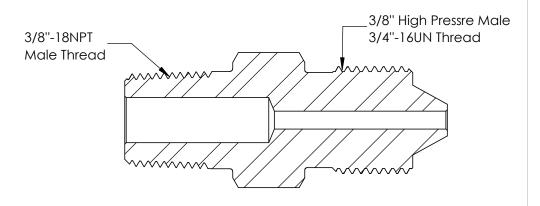


PROHIBITED.







| | REVISION NOTES AND DATES | TOLERANCES AS FOLLOWS: | |
|--|--------------------------|---|--|
| | | 1 PLACE DECIMAL (.0): ±.030 2 PLACE DECIMAL (.00): ±.020 3 PLACE DECIMAL (.000): ±.010 ANGLES: ±2° | |
| PROPRIETARY AND CONFIDENTIAL THE INFORMATION CONTAINED IN THIS DRAWING IS THE SOLE PROPERTY OF ULTRA PRESSURE COMPONENTS. ANY REPRODUCTION IN PART OR AS A WHOLE WITHOUT THE WRITTEN PERMISSION OF ULTRA PRESSURE COMPONENTS IS DRAWINGTED. | | SURFACE FINISH: 63RMS BREAK ALL EDGES: .010015 FILLETS & ROUINDS: R.015 - 0.30 | |
| | | THREADS UNIFIED CLASS 2A - 2B | |
| | | CHAMFER THREADS 45° TO ROO 30° CHAMFER IS OPTIONAL FOR MALE THREADS ONLY | |

| | UNLESS OTHERWISE SPECIFIED: | | NAME | DATE | |
|---|--|---------|------|------------|---|
| | ALL DIMENSIONS ARE IN INCHES OLERANCES AS FOLLOWS: | DRAWN | ВМ | 11/7/2022 | |
| 1 PLACE DECIMAL (.0): ±.030 2 PLACE DECIMAL (.00): ±.020 3 PLACE DECIMAL (.000): ±.010 ANGLES: ±2° | 1 PLACE DECIMAL (.0): ±.030 | CHECKED | KH | 11/17/2022 | 1 |
| | DATE STARTED IN PRODUCTION: | | | | |
| | 11/17/2022 | | | | |
| SURFACE FINISH: 63RMS BREAK ALL EDGES: .010015 | | | | | |



ULTRA PRESSURE COMPONENTS HOUSTON, TX

TITLE:

3/8" NPT MALE X 3/8" HP MALE 15,000 MAWP

SIZE DWG. NO.

REV

5404-6N6H

SCALE: 1:1 WEIGHT: 0.21 SHEET 1 OF 1