

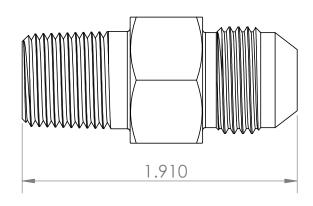
PROPRIETARY AND CONFIDENTIAL
THE INFORMATION CONTAINED IN THIS

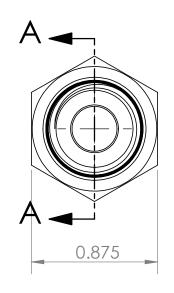
DRAWING IS THE SOLE PROPERTY OF ULTRA PRESSURE COMPONENTS. ANY

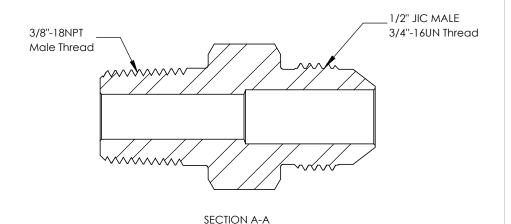
PROHIBITED.

REPRODUCTION IN PART OR AS A WHOLE WITHOUT THE WRITTEN PERMISSION OF ULTRA PRESSURE COMPONENTS IS

5







REVISION NOTES AND DATES	ALL DIMENSIONS ARE IN INCHES TOLERANCES AS FOLLOWS:	
	1 PLACE DECIMAL (.0): ±.020 2 PLACE DECIMAL (.00): ±.010 3 PLACE DECIMAL (.000): ±.005 ANGLES: ±2°	
	SURFACE FINISH: 63RMS BREAK ALL EDGES: .010015 FILLETS & ROUINDS: R.015 - 0.30	
	THREADS UNIFIED CLASS 2A - 2B CHAMFER THREADS 45° TO ROOT 30° CHAMFER IS OPTIONAL FOR MALE THREADS ONLY	

	UNLESS OTHERWISE SPECIFIED:		NAME	DATE	
	ALL DIMENSIONS ARE IN INCHES TOLERANCES AS FOLLOWS:	DRAWN	ВМ	2/20/2023	
	1 PLACE DECIMAL (.0): ±.020	CHECKED	KH	2/20/2023]]
2 PLACE DECIMAL (.00): ±.010 3 PLACE DECIMAL (.000): ±.005 ANGLES: ±2°	DATE STARTED IN PRODUCTION:				
	2/20/2023				
	SURFACE FINISH: 63RMS BREAK ALL EDGES: .010015	· July			



ULTRA PRESSURE COMPONENTS HOUSTON, TX

TITLE:

SCALE 1.5:1

3/8" NPT MALE X 1/2" JIC MALE MAWP 15,000 PSI

A

SCALE: 1:1

SIZE DWG. NO.

REV Y

5404-6N8J

WEIGHT: 0.18 SHEET 1 OF 1

4 3